# PRODUCT CATALOGUE 2025



# Lockout Range

eskosafety.com

# **VL RANGE**

#### **Lockout Tags**



**VL7201 WARNING** Out of service



VL7202 DANGER Barricade tag

VL7207 DANGER Do



VL7203 CAUTION Barricade tag

VL7208 DANGER Do



VL7204 DANGER Hold

DO NOT REMOVE

THIS SIGN, TO GO

SO WITHOUT AUTHORITY WILL RENDER YOU UABLE FOR DISCIPLINAR

DO NOT REMOVE

THIS TAG

TO DO SO WITHOUT



VL7205 DANGER Energy source





VL7206 DANGER



DO NOT OPERATE

not operate





VL7209 DANGER Do

not start

ISOLATE

SWITCH

BEFORE

REMOVING

COVER

DO NOT

START



VL7210 Information taq

**VL7215** WARNING







VL7211 DANGER High voltage



not open

DO NOT

OPERATE

ELECTRIANS

WORKING

DO NOT REMOVE THIS TAG TO DO SO WITHOUT **AUTHORITY COULD** NOER YOU LIABLE TO DISCIPLINARY OR LEGAL ACTION

DO NOT REMOVE

SO WITHOUT AUTHORITY

WILL REMORE YOU LABLE FOR DISCRUSAL

OSE, SEE OTHER SO

VL7217 DANGER Do not

operate electricians

THIS SIGN, TO DO

VL7212 DANGER Do



operated

Volts

valve must not be

not operate

TO DO SO WITHOUT **AUTHORITY COULD** ENDER YOU LIABLE TO DISCIPLINARY NO OR LEGAL ACTION VL7213 DANGER This



VL7214 DANGER





Isolate switch before removing cover

Mechanical lift only



VL7219 DANGER Do not drink this water



VL7220 DANGER Blank

WARNING WARNING HEAVY HEAVY

**VL7216** WARNING Heavy 2 person lift

**VL7221** WARNING

Blank



VL7222 DANGER Blank with chevrons



240 VOLTS 1 240 VOLTS

**VL7218 DANGER 240** 

**VL7223 WARNING** Blank with chevrons



VL7224 DANGER Out of order



VL7225 DANGER Defective equipment Do not use



**VL7226 WARNING** Out of service needs repair



**VL7227** WARNING Commissioning in service



VL7228 WARNING Out of service

#### **FEATURES:**

- Made from 200 micron synthetic stock
- 90mm x 135mm tags
- Sold in packs of 25x / 100x

THIS TAG TO GO SO WITHOUT AUTHORITY COULD RENDER YOU LIABLE TO

DIOR LOGAL ACTIO

#### **OPTIONS:**

- VL7198 90x135mm Blank tag
- VL7199 90x135mm Custom design tag
- VL7300 Custom size & Custom design tag



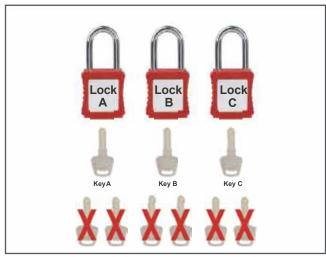


# **LOCKOUT PADLOCK - KEY MANAGEMENT SYSTEM**

The Lockout Padlocks come with both Keyed Different and Keyed Alike options, along with a Master key system.

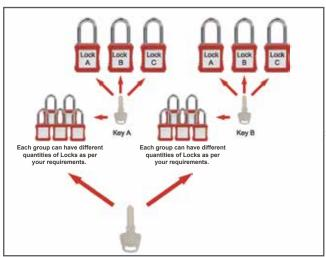
This allows a high level of customisation for complex lockout systems with Multi level access and a wide range of different Groups. See below for Diagrams of each Key option.

#### **Keyed Different**



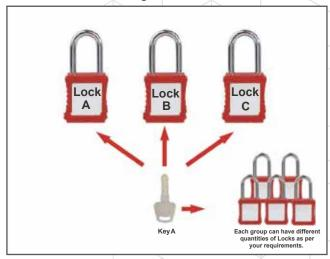
Each Lock has only One Key. The Key does not open any other Locks. Ideal for Maximum Safety in High Risk applications. Only the Lock owner can remove the Lock with no risk of accidental removals.

#### **Keyed Alike with Master Key**



Exactly the same principle as the standard Keyed Alike Locks, except there is a Master Key which will open all Groups. Also ideal for Plant Shutdown situations. A designated Supervisor has the ability to remove any locks left after the job is finished. Must be managed very carefully to minimise the risk associated with this type of system.

#### **Keyed Alike**



Each Lock within a designated group takes the same Key. The Key will open all Locks within the Group. Multiple Groups can be set up with different keys. Ideal for situations where individuals need multiple padlocks. Requires careful Management to ensure no crossover of Keyed alike Padlocks between staff.

#### Lockout Padlock -Unique ID Systems

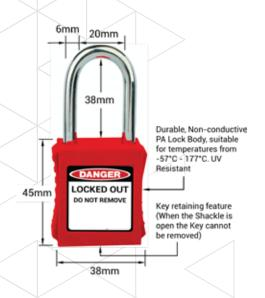
The Lockout Padlocks can be specified with Custom Printed Labels. These labels can support a number of Variable Printed fields, including a Photo ID, Name, Mobile Number and any other relevant information to allow easy Identification. This can significantly reduce the time taken to resolve the issue of Padlocks left in place after the job is completed. Especially helpful in Planned shutdown situations where it is important to re-energise and re-start plant as quickly as possible.



# **VLP700**

#### Standard Steel Shackle Padlock







	Padlock Colour	Keyed Alike (KA) Padlock Code	Keyed Different (KD) Padlock Code	Master Key Code (Suits KA Padlocks)
	Red	VLP700-KA-RD	VLP700-KD-RD	VLP700-KA-RD-MK
_	Yellow	VLP700-KA-YE	VLP700-KD-YE	VLP700-KA-YE-MK
1	Green	VLP700-KA-GN	VLP700-KD-GN	VLP700-KA-GN-MK
	Blue	VLP700-KA-BU	VLP700-KD-BU	VLP700-KA-BU-MK
	Orange	VLP700-KA-OR	VLP700-KD-OR	VLP700-KA-OR-MK
	Purple	VLP700-KA-PU	VLP700-KD-PU	VLP700-KA-PU-MK
	Black	VLP700-KA-BK	VLP700-KD-BK	VLP700-KA-BK-MK
	White	VLP700-KA-WH	VLP700-KD-WH	VLP700-KA-WH-MK

# Long Steel Shackle Padlock







Padlock Colour	Keyed Alike (KA) Padlock Code	Keyed Different (KD) Padlock Code	Master Key Code (Suits KA Padlocks)
Red	VLP701-KA-RD	VLP701-KD-RD	VLP701-KA-RD-MK
Yellow	VLP701-KA-YE	VLP701-KD-YE	VLP701-KA-YE-MK
Green	VLP701-KA-GN	VLP701-KD-GN	VLP701-KA-GN-MK
Blue	VLP701-KA-BU	VLP701-KD-BU	VLP701-KA-BU-MK
Orange	VLP701-KA-OR	VLP701-KD-OR	VLP701-KA-OR-MK
Purple	VLP701-KA-PU	VLP701-KD-PU	VLP701-KA-PU-MK
Black	VLP701-KA-BK	VLP701-KD-BK	VLP701-KA-BK-MK
White	VLP701-KA-WH	VLP701-KD-WH	VLP701-KA-WH-MK

# **VLP702**

# Standard Nylon Shackle Padlock

Padlock Colour	Keyed Alike (KA) Padlock Code	Keyed Different (KD) Padlock Code
Red	VLP702-KA-RD	VLP702-KD-RD
Yellow	VLP702-KA-YE	VLP702-KD-YE
Green	VLP702-KA-GN	VLP702-KD-GN
Blue	VLP702-KA-BU	VLP702-KD-BU
	Red Yellow Green	Red VLP702-KA-RD Yellow VLP702-KA-YE Green VLP702-KA-GN

<sup>\*\*</sup> Dimensions & Specifications are the same as VLP700, apart from the Nylon Shackle for Non-Conductive Applications.



#### **VLP703**

### Long Nylon Shackle Padlock



Padlock Colour	Keyed Alike (KA) Padlock Code	Keyed Different (KD) Padlock Code
Red	VLP703-KA-RD	VLP703-KD-RD
Yellow	VLP703-KA-YE	VLP703-KD-YE
Green	VLP703-KA-GN	VLP703-KD-GN
Blue	VLP703-KA-BU	VLP703-KD-BU

<sup>\*\*</sup> Dimensions & Specifications are the same as VLP701, apart from the Nylon Shackle for Non-Conductive Applications.

### **VLP704**

#### **Steel Cable Padlock**

Padlock Colour	Keyed Alike (KA) Padlock Code	Keyed Different (KD) Padlock Code
Red	VLP704-KA-RD	VLP704-KD-RD
Yellow	VLP704-KA-YE	VLP704-KD-YE

- > 3mm Diameter Steel Cable
- > 150mm Cable Length



# **Economy Steel Short Shackle Padlock**



Padlock	Keyed Alike (KA)	Only available as
Colour	Padlock Code	Keyed Different!
Black	VLP7045-KA-BK	NOT AVAILABLE

- > 6mm Diameter Shackle
- > Shackle opening 20mm high x 20mm wide



# **VLV701** Series Butterfly Valve Lock


Code	Size
VLV701-1	9.5-32mm (0.375-1.25")
VLV701-2	38-63.5mm (1.5-2.5")
VLV701-3	50-203mm (2-8")

The butterfly valve lock is made up from three parts as shown





# Different ways to use a Butterfly Valve Lock



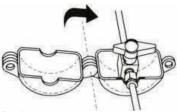
# VLV702 series Gate Valve Lockout

Code	Size
VLV702-1	25-63.5mm (1-2.5")
VLV702-2	63.5-127mm (2.5-5")
VLV702-3	127-165mm (5-6.5")
VLV702-4	165-254mm (6.5-10")
VLV703-A	25-165mm (1-6.5") (universal size)









Example of how the gate valve lockout is used:









# VLV700 Series Ball Valve Lockout

_	<u> </u>		3 1	
	Code		Size	
	VLV700-1	12.5-63.5	mm (0.5-2.5")	
	VLV700-2	50-203	3mm (2-8")	

Example of how the ball valve lockout is used:











# VLH701-6-25/38 Steel Lockout Hasp

Size: 25mm

> 6 locks

Code: VLH701-6-25

Size: 38mm

> 6 locks

**Code:** VLH701-6-38



# VLH702-6-38 Steel Lockout Hasp with Anti-Twist Hooks

Size: 38mm

>6 locks



# VLH703-6-38

# Aluminium Lockout Hasp - Anti Spark



Size: 38mm > 6 locks



# VLH704-6-1 Nylon Lockout Hasp



**Size:** 41.5 x 193mm

> 6 locks

> 6.5mm Shackle



# **VLH704-6-2**

### Nylon Lockout Hasp

**Code:** VLH704-6-2 **Size:** 43 x 173mm

>6 locks

>6mm Shackle



# VLH705-4-3

### Nylon Lockout Hasp





**Code:** VLH705-4-3

**Size:** 61 x 107mm

> 4 locks

> 3mm Shackle

# VLH705-4-6

# Nylon Lockout Hasp

**Code:** VLH705-4-6 **Size:** 61 x 107mm

102

>4 locks

> 6mm Shackle





# VLE700-IN/OUT

### Mini Circuit Breaker Lockout

Code: VLE700-IN

> Pin in



Code: VLE700-OUT

> Pin out



Example of how electrical lockouts pin in and pin out are used:











**VLE701-1** 

Mini Circuit Breaker Lockout

**VLE701-2** 

Mini Circuit Breaker Lockout

**Size:** 45 x 25 x 10mm



**Size:** 51 x 25 x 23mm



**VLE701-3** 

Mini Circuit Breaker Lockout

**VLE701-4** 

Mini Circuit Breaker Lockout

**Size:** 51 x 21 x 23mm



**Size:** 125 x 63 x 40m



Example of how electrical lockouts are used:









# **VLE702**

# **Electrical Plug Lockout**

Size: 97 x 95 x 170m





# **VLE703**

#### **Universal Cable Lockout**







Size: 3.5mm cable x 2.4m long

# **VLE705**

#### **Bag Style Lockout**

Size: 440 x 245mm Bag opening width 220mm



# **VLE704**

### Adjustable Cable Lockout





Size: 6mm cable x 1.8m long

# **VLA700**

#### **Pneumatic Lockout**

**Size**: 6.4 x 9.5 x 12.7mm Suits 6.4mm, 9.5mm & 12.7mm male fittings








**Size**:180 x 50 x 150





# **VLK700/1**

# **Lockable Key Stations**



# **VLS700**

### **Lockable Station**

# **VLS701**

#### **Lockable Station**

5 - 10 locks





• 10 - 20 locks





VLS7 series

### **Basic Lockout Padlock Holder**

<u> </u>	<u>.                                    </u>
Code	Size
VLS710	Fits 5 padlocks
VLS711	Fits 10 padlocks
VLS712	Fits 15 padlocks
VLS713	Fits 20 padlocks



